

# **SILL SURFACE**

### E9W643-

base number

Temperature Options

1.To build a product code in our configurator select the specify button on the base model # product page

2. To build a manual product code on this datasheet choose from the options listed below in blue font and add the suffix to the base model #

#### GENERAL

Series: Sill Brand: Platek Division: Exterior Mounting Type: Surface Mounting Location: Window Sill

Subcategory: Uplight PHYSICAL Shape: Rectangle Length (mm): 150 Length (in):  $5\frac{7}{8}$ Width (mm): 85 Width (in): 3 3/8 Height (mm): 52 Height (in): 2 1/16 Light Distribution: Uplight Screws: No visible screws Diffuser: Clear tempered glass Fixture Finish: WHI / GRY Fixture Material: Aluminum Die Cast Cable Details: 1500 mm / 591/16" - 3 x 100 mm2 power supply

ELECTRICAL Lamp Type: LED (Zhaga Standard) Input Wattage (W): 8 Total Output Wattage (W): 6.3 Dimming: 1-10V Dimming to 10% Driver Included: No Driver Location: Remote Driver Type: Constant Voltage - Universal Driver Class: Class 2 Input Voltage (V): 120 - 277 Output Voltage (V): 24 LED

Number of LEDs: 4

Color Temperature (°K): 2700 / 3000 / 4000

Max. Delivered Lumen (lm): 235 / 235 / 245

Nominal Lumen (lm): 780 / 780 / 810 CRI: >80 CRI

Lamp Life (hrs): 50000

## OPTICAL


Optic°: 100x5

#### RATINGS AND CERTIFICATIONS

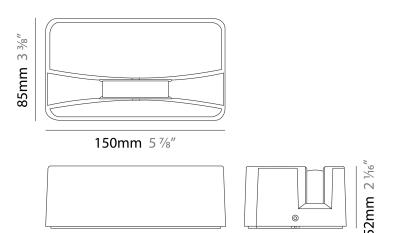
Certified By: Certified for North American Standards

IP rating: IP65

IK Rating: IK08







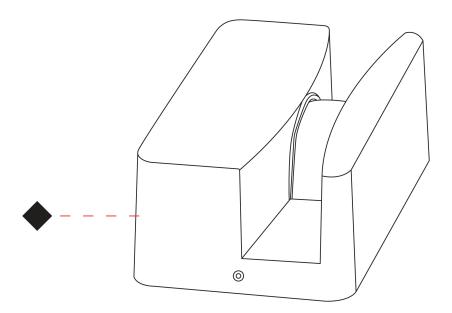




**SILL SURFACE** 

E9W643-

PROJECT	
ТҮРЕ	_
SPECIFIER	_
QUANTITY	_
DATE	_





# ZANEEN

# **SILL SURFACE**

#### E9W644-

base number

Options

1.To build a product code in our configurator select the specify button on the base model # product page

2. To build a manual product code on this datasheet choose from the options listed below in blue font and add the suffix to the base model #

#### **GENERAL**

Series: Sill Brand: Platek Division: Exterior Mounting Type: Surface Mounting Location: Window Sill


Subcategory: Uplight **PHYSICAL** Shape: Rectangle Length (mm): 150 Length (in):  $5\frac{7}{8}$ Width (mm): 85 Width (in):  $3\frac{3}{8}$ Height (mm): 52 Height (in): 2 1/16 Light Distribution: Uplight Screws: No visible screws Diffuser: Clear tempered glass Fixture Finish: WHI / GRY Fixture Material: Aluminum Die Cast Cable Details: 1.500 mm / 591/16" - 3 x 1,00 mm2 power supply **ELECTRICAL** 

Lamp Type: LED Input Wattage (W): 6.4 Total Output Wattage (W): 5.8 Dimming: DMX Control Gear: DMX Driver Included: No **Driver Location: Remote** Driver Type: Constant Voltage - Universal Driver Class: Class 2 Input Voltage (V): 120 - 277 Output Voltage (V): 24

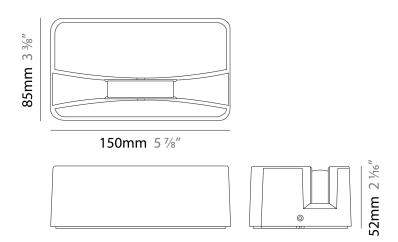
Number of LEDs: 4 Color Temperature (°K): RGBW CRI: >80 CRI Lamp Life (hrs): 50000 OPTICAL

# Optic°: 110x8

RATINGS AND CERTIFICATIONS Certified By: Certified for North American Standards IP rating: IP65 IK Rating: IK08







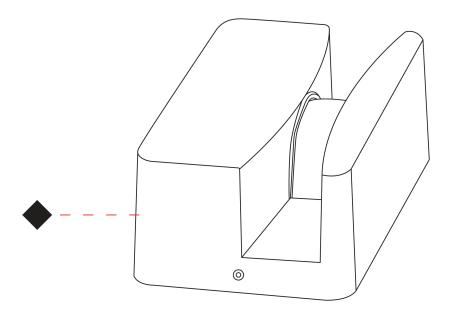




**SILL SURFACE** 

E9W644-

PROJECT		
TYPE		
SPECIFIER		
QUANTITY		
DATE		







# **SILL**

**COLOR FINISH CHART** 

PROJECT			
TYPE			
SPECIFIER			
QUANTITY			
DATE			

#### **Fixture Finish**

White	- WHI		



**Digital:** Not all screens are calibrated the same, and therefore, colors will appear differently between screens. **Physical:** When texture is involved, there will be variations in color, character and tone within a product series and between product families.





# **SILL**

PROJECT		
TYPE		
SPECIFIER		
QUANTITY		
DATE		

# **LEGEND**

T T	Vari		a N.S.		special LED (upon request) PGP_PGPW_tunable
<u></u>	floor-mounted	Á	pivotable	⊛	special LED (upon request) RGB, RGBW, tunable, gold+, meat+, art+, fashion+
7	wall and ceiling: recessed and surface mounted	S	rotating	0	warm dim / natural dimming LED
$\uparrow$	ceiling-mounted and wall-mounted	Œ	illuminate tilted	0	rechargeable battery powered
$\rightarrow$	wall-mounted	I	color of suspension cable	THESE	fixture with natural vivid LED (upon request)
Y	omni-directional light distribution	<b>←</b>	length of suspension cable	CRI	color rendering index
	direct light distribution		reflector degree selection	(K)	color temperature
	direct/indirect light distribution	s s	super spot	LM	lumen (luminous flux)
Y	indirect light distribution	*	lens	₩)	efficacy (lumens per watt)
	asymmetric light distribution	8	lens pack	UGR	Unified Glare Rating (UGR) range from 5-40
	aura light distribution	0	shine ring	*	marine grade (AISI 316 stainless steel)
R	round wall or ceiling cut-out	0	integrated shine ring with diffuser	3	walk on
Z)	square wall or ceiling cut-out	Ġ	free individual colors 01-29	<b>②</b>	drive on
4	the supplied jig specifies the cutout dimensions	C	individual colors: 00 (free of charge), 01-25 (extra charge)	DSC	Dark Sky Compliance
<b>□</b> +,+	minimum distance (meters) lamp - object	<b>♦</b>	luminaire part to be colored (F1)	Ġ	Americans with Disabilities Act (less than 4" off the wall located between 27"-84" from floor)
$\hat{\perp}$	recessed depth	lack	luminaire part to be colored (F2)		lamp protected against explosion
1	ceiling thickness in mm	•	luminaire part to be colored (F3)		blown glass using traditional methods by master glass blower
1	ceiling thickness selection		luminaire part to be colored (F4)	<b>(</b> )	acoustic material
	dimmable DP (phase), DV (0-10V), DD (dali), DS (step-dim)	•	luminaire part to be colored (F5)		protection class I, protection insulation
<u>جه</u>	included or excluded LED driver/transformer/ control gear	•	color of 3-circuit adaptor		protection class II, protection insulation
8	separately switchable	$\odot$	indirect diffuser	. <b>(II</b> )	ETL Certified to UL and CSA Standards
<b>9</b>	sensor	O	direct diffuser	։ (Մ) «s	UL Certified to UL and CSA Standards
	remote control	$\oplus$	ball-proof (upon request)	<b>(1)</b>	CSA Certified to UL and CSA Standards
9	available upon request	0	accessory	<b>(Z</b> )	Certified for North American Standards

# **IP RATING**

IP20	protected against ingress of solid bodies greater than 12.5mm (finger)
IP33	protected against ingress of solid bodies greater than 2.5mm protected against sprays of water up to 60 degrees from the vertical (rain)
IP40	protected against ingress of solid bodies greater than 1mm (wire) no protection against the ingress of moisture
IP43	protected against ingress of solid bodies greater than 1mm (wire) protected against sprays of water up to 60 degrees from the vertical (rain)
IP44	protected against ingress of solid bodies greater than 1mm (wire) protected against water splashed from all directions
IP54	protected against limited ingress of dust (wet rooms/covered outdoor areas) protected against water splashed from all directions
IP65	protected against ingress of dust protected against jets of water
IP66	protected against ingress of dust protected against powerful jets of water or heavy seas
IP67	protected against ingress of dust protected against immersion of water between 15cm - 1m for 30 minutes
IP68	protected against ingress of dust protected against immersion of water under pressure for long periods

# **IK RATING**

above the surface)

	288 (400 C) - 26 5 (100 C) - 26 5 (
IK02	protected against 0.2 joules impact (equivalent to 0.25kg mass dropped from 80mm above the surface)
ІКОЗ	protected against 0.35 joules impact (equivalent to 0.25kg mass dropped from 140mm above the surface)
IK04	protected against 0.5 joules impact (equivalent to 0.25kg mass dropped from 200mm above the surface)
IK05	protected against 0.7 joules impact (equivalent to 0.25kg mass dropped from 280mm above the surface)
1K06	protected against 1 joules impact (equivalent to 0.25kg mass dropped from 400mm above the surface)
IK07	protected against 2 joules impact (equivalent to 0.5kg mass dropped from 400mm above the surface) $$
IK08	protected against 5 joules impact (equivalent to 1.7kg mass dropped from 300mm above the surface)
IK09	protected against 10 joules impact (equivalent to 5.0kg mass dropped from 200mm above the surface)

protected against 20 joules impact (equivalent to 5.0kg mass dropped from 400mm above the surface)

protected against 0.14 joules impact (equivalent to 0.25kg mass dropped from 56mm